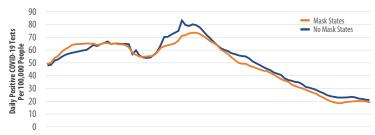
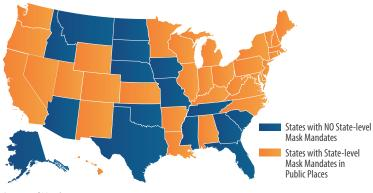
Image: Covid-19 TRACKER

Mask States vs. No-Mask States



12/1/20 12/11/20 12/21/20 12/31/20 1/10/21 1/20/21 1/30/21 2/9/21 2/19/21 3/2/21 Data from December 1, 2020 through March 2, 2021 (7-Day Moving Average) Sources: CDC.gov, covidtracking.com, First Trust Advisors



Data as of March 2, 2021 Source: U.S. News & World Report

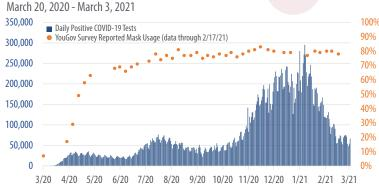
U.S. COVID-19 Vaccine Doses Administered by Vaccine Type

As of March 3, 2021

80,539,958 Total Doses Administered



Mask Usage vs. Daily Positive Tests



Bellwether Education Partners,

a nonprofit organization focused on improving learning outcomes, estimates that since March 2020, when American schools shut their doors, 3 million children have dropped out of the

formal education system and may never return to school.

Sources: YouGov.com, covidtracking.com

Daily COVID-19 Vaccine Doses Administered in the U.S.

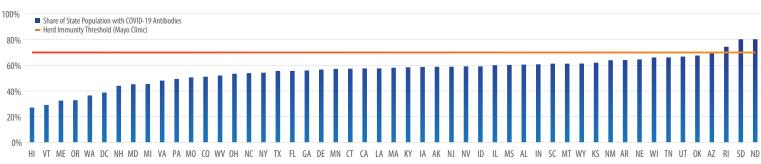
December 21, 2020 - March 3, 2021, 7-Day Moving Average



A national study of 32 billion U.S. medical record and insurance claims found that in April 2020, claim lines for generalized anxiety disorder in the 13-18 age group increased 93.6 percent as a percentage of all medical claim lines over April 2019, while major depressive disorder claim lines increased 83.9 percent.²

Estimated Share of Population with Antibodies by State

As of March 3, 2021



Sources: CDC.gov, covidtracking.com, mayoclinic.org, First Trust Advisors

¹bellwethereducation.org (October 21, 2020); ²nypost.com (March 3, 2021)